











LR7-54HTH 455~465M

22.8%

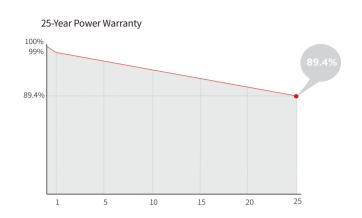
MAX MODULE

EFFICIENCY

0~3%
POWER
TOLERANCE


<1% FIRST YEAR POWER DEGRADATION 0.40% YEAR 2-25 POWER DEGRADATION

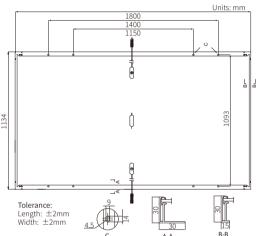
Additional Value



Mechanical Parameters

Cell Orientation	108 (6×18)
Junction Box	IP68
Output Cable	4mm², ± 1200 mm length can be customized
Glass	Single glass, 3.2mm coated tempered glass
Frame	Anodized aluminum alloy frame
Weight	21.6kg
Dimension	1800×1134×30mm
Packaging	36pcs per pallet / 216pcs per 20' GP / 864pcs per 40' HC





Electrical Characteristics	STC:AM1.5	L000W/m ² 25°C	NOCT: AM1.5 800V	V/m ² 20°C 1m/s	Test uncertainty for Pmax: ±3	3%
Module Type	LR7-54HTH-455M		7-54HTH-455M LR7-54HTH-460M		LR7-54HTH-465M	
Testing Condition	STC	NOCT	STC	NOCT	STC	NOCT
Maximum Power (Pmax/W)	455	340.0	460	343.7	465	347.4
Open Circuit Voltage (Voc/V)	39.15	36.76	39.35	36.95	39.55	37.13
Short Circuit Current (Isc/A)	14.79	11.95	14.86	12.00	14.93	12.06
Voltage at Maximum Power (Vmp/V)	32.98	30.09	33.19	30.29	33.39	30.47
Current at Maximum Power (Imp/A)	13.80	11.30	13.86	11.35	13.93	11.41
Module Efficiency(%)	2	2.3	2	2.5	2	2.8

Operating Parameters

Operational Temperature	-40°C ~ +85°C	
Power Output Tolerance	0 ~ 3%	
Maximum System Voltage	DC1500V (IEC/UL)	
Maximum Series Fuse Rating	25A	
Nominal Operating Cell Temperature	45±2°C	
Protection Class	Class II	
Fire Rating	IEC Class C	

Mechanical Loading

Front Side Maximum Static Loading	5400Pa
Rear Side Maximum Static Loading	2400Pa
Hailstone Test	25mm Hailstone at the speed of 23m/s

Temperature Ratings (STC)

Temperature Coefficient of Isc	+0.050%/°C
Temperature Coefficient of Voc	-0.230%/°C
Temperature Coefficient of Pmax	-0.280%/°C

